# Belgotex





B





# Carpet under your feet creates warmth, comfort and individual style.

We believe that exclusive wool carpets are the pinnacle when it comes to style and quality. The design, colour and softness of a high-quality natural wool carpet sets the tone for the entire interior.

Carpets from the Best Wool collection are manufactured from European and New Zealand Wool which make them an ecological and minimalistic choice.

With a great variety of colour and texture structures available, this collection offers varying qualities of luxury suitable for creating a comfortable and warm atmosphere within your home.

### BEST WOOL FEATURES INCLUDE







nvironmentally



Α



Suitable For



Anti-Allergenic




Suitable For Stairs

# CONTRACTOR OF THE STATE OF THE STATE OF STATE OF THE STAT

## **Africa**

Construction	Tufted Loop Pile Carpet
Yarn	100% New Zealand Wool
Width	4.0m
Yarn Weight	1300g/m² / 38.4oz/yd²
Rating	Class 23 Domestic Heavy Class 33 Commercial Heavy
Luxury Class	LC 4
Warranty	7 Year Best Wool Warranty




























Construction	Tufted Loop Pile Carpet
Yarn	100% New Zealand Wool
Width	4.0m or 5.0m
Yarn Weight	1100g/m² / 32.4oz/yd²
Rating	Class 23 Domestic Heavy Class 32 Commercial Medium
Luxury Class	LC 2
Warranty	7 Year Best Wool Warranty 5 Year Best Wool Stair Warranty











PRINCIPAL II - 188


# Principal III

Construction	Tufted Loop Pile Carpet
Yarn	100% New Zealand Wool
Width	4.0m or 5.0m
Yarn Weight	1100g/m² / 32.4oz/yd²
Rating	Class 23 Domestic Heavy Class 32 Commercial Medium
Luxury Class	LC 3
Warranty	7 Year Best Wool Warranty 5 Year Best Wool Stair Warranty













# Yak Tufted Loop Pile Carpet Construction Yarn 80% Pure Wool / 20% Yak Hair Width Yarn Weight 1480g/m² / 43.7oz/yd² Class 23 Domestic Heavy Class 32 Commercial Medium Rating Luxury Class LC 4 7 Year Best Wool Warranty 5 Year Best Wool Stair Warranty Warranty 103 105 107 **YAK - 110**

### **Characteristics & Maintenance**

Your valuable Best Wool carpet will remain beautiful when you take appropriate care of it. We have summarised the natural characteristics as well as regular maintenance information to ensure the lifelong joy of your Best Wool carpet.

### Shedding

Shedding concerns the phenomenon that short loose fibres remain on the surface of a new carpet after manufacture. Shedding is a normal characteristic associated with staple yarn (spun) pile carpets (especially cut pile) and does not indicate any fault in manufacture. New carpets will shed loose fibres for a period after installation, which will need to be vacuumed repeatedly during this period. The fibres coming out are either those which are not anchored into the back of the carpet, are short fibres which are not tightly held in the tufts, or are fibres which have fallen into the pile during the shearing operation. The fibre loss appears large, however the actual amount is very small when the total pile content is taken into account. Pile shedding does not affect the overall quality or wear of the carpet.

### Fuzzing

A hairy or beard like appearance on the carpet surface that occurs when fibres come loose from the yarn bundle through foot traffic is called "fuzzing". The overall quality of the carpet is not affected by fuzzing and it is often an indication of the need for increased thoroughness or frequency of vacuuming. Fuzzing can be removed by the use of a good vacuum cleaner with a turbo brush with the brushes manually set in the highest position.

### **Pilling**

Pilling can happen due to abrasion and daily wear. Long fibres become entangled and form a fuzzy ball referred to as a pill (similar to pilling on woollen clothing). Pilling is common and not a problem when the pills break away or are removed by a vacuum cleaner as they form. It is most often seen in blends/mixed with synthetic fibres. Pills can generally be removed by the use of a good vacuum cleaner with a turbo brush with the brushes manually set in the highest position, or the odd pill can be removed by the use of scissors in order to cut the strands of fibre which hold the pill to the carpet surface. Ensure not to



pull any excess fibre from the carpet or damage the pile when cutting. Clipping away any pills and excess fibre will not in any way affect the wear characteristics of the carpet.

### Regular maintenance

It is important to maintain and vacuum the carpet from the day of purchase at least once per week, with a turbo brush vacuum cleaner with the brushes manually set in the highest position. This ensures the good looks of the carpet over a longer period of use. For more information refer to the website www.bestwoolcarpets.com.

### Vacuum cleaners

It has been found that the initial pile shedding of a woollen pile carpet, be it a cut or loop pile, will not be taken away by the use of a vacuum cleaner with a smooth sole plate. It is recommended that a vacuum cleaner with a turbo brush, or turbo brush attachment in the case of a cylinder vacuum cleaner is used, but with the brushes set in the highest position so as not to damage the pile surface of the carpet. Suction should lift and the turbo brush should flick any excess into the waste container.

It should also be noted that cylinder vacuum cleaners with a smooth sole plate, in most cases have static brushes which can be put in the down position for smooth floors. No attempt should be made to vacuum a carpet with the brushes in the down position as this will damage the pile surface of the carpet.

Robot vacuum cleaners are not recommended. Robot vacuum cleaners are not powerful enough and turn too quickly when running into the legs of furniture, leading to possible damage to the carpet.

### Pole marks and pressure marks

A new carpet is wrapped round a pole in order to stop telescoping and damage due to movement in the vehicles during delivery. This can result in a pressure mark across the width of the carpet at one end, due to the cut edge of the carpet being pressed into the pile which can result in a complaint. In almost every case and after a short period of use, this will disappear as the pile recovers. This will also apply to pressure marks within the roll across the width due to storage.

### **Berbers and Heathers**

If Berber & Heather mixed fibres are used in carpets made from natural yarns which are randomly blended, this can this result in flecks lines and slubs in the pile. This is normal.

### **Sprouting**

A single tuft or loop rising from the surface of the carpet (sprouting), which could be due to snagging on something within the property, should be cut level with the surrounding pile.

### **Furniture cups**

Cups put under the feet and castors of furniture, will help reduce indentations in the surface of the carpet. Heavy furniture should not be dragged over the surface of the carpet.

### Pile shading and pressure marks

The carpet is likely to flatten in the high wear areas and therefore become lighter in shade. Also shading can occur in front of furniture due to foot movement. Regular maintenance should help to overcome this effect.

### Moth/Beetle treatment

Damage due to moth and beetle can be extensive. No product containing wool can be totally protected against insect damage. It is therefore essential that all areas are vacuumed on a regular basis, including under furniture, in corners and along skirting boards. Severe infestation of moth or beetle could require specialist treatment.

### Accidental spillage

First remove, as far as possible, any loose substance using a spoon. Then, immediately moisten a white cotton cloth with cold water, wring it out and place it on the fresh stain (do not perform these instructions if your product/material to be treated stains from water). Leave the cloth to dry completely, without lifting. Should the cloth become saturated, replace it (because a wet cloth cannot absorb any moisture). Do not dab or rub, as this may cause permanent damage to the carpet. And never use soap! For more information refer to the website: www.bestwoolcarpets.com/carpet-care.

22 23

