





All tests reported herein have been performed in accordance with the laboratory's scope of accreditation

## No. 1535252.9

(Please quote this number in all correspondence)

CLIENT: SAMPLE RECEIVED FROM: Date Received: 27.9.24

Belgotex Belgotex

25 Leslie Hills Drive
Riccarton, Christchurch
SAMPLE DESCRIPTION:

Finfloor Purefloor laminate flooring planks assembly.

Attn.: Geri Hansen with PVA cross linking glue applied in the joints.

Client Order No.: Client Reference: 1 of 4

### ISO 4760:2022(E) - LAMINATE FLOORING - TOPICAL MOISTURE RESISTANCE - ASSEMBLED JOINT (MODIFIED)

#### Method

The sample was cut into pieces then connected using the profiled locking edges and fastened into an assembled floating "T joint" configuration as per the test method. The testing was performed in triplicate.

Weights were placed on the outer corners of the test specimens to keep the samples flat throughout the test procedure.

100 mls of dye solution was applied onto the sample surface. It was poured into a cylinder 100mm diameter placed in the centre of the sample at the "T joint." Sealant was used at the plank/cylinder interface to avoid leakage.

The sample was placed on white paper towels prior to testing to enable detection of any dye penetration through the joints.

The sample was left at 20°C, 65% Relative Humidity room conditions for 24 hours after the dye was added and then examine

The sample was left at 20°C, 65% Relative Humidity room conditions for 24 hours after the dye was added and then examined for dye penetration through the backing (not 23°C, 50% RH as stated in the method).

If swelling measurements are requested, thickness measurements are taken at specified test positions - before water, within 15 minutes after water removal (qualitative and quantitative) and 24 hours after removal of water (qualitative and quantitative).

Quantitative measurements are used to calculate surface swell in mm (within 15 minutes after water removal) and recovery swell (24 hours after removal of water).

Date Tested: 9/10/2024

Note: PVA cross linking glue was applied in the joints before being assembled by the client.

## Results:

Results:						
Quantitative Results:	Wet Swell (mm)		Recovered Swell (mm)			
	Specimen 1	Specimen 2	Specimen 3	Specimen 1	Specimen 2	Specimen 3
Final Average Results (Positions 2 to 4)	0.49	0.71	0.49	0.57	0.74	0.55
Final Results (Position 1)	0.51	0.77	0.73	0.70	0.88	0.77

	Wet Swell			Recovered Swell		
	Specimen 1	Specimen 2	Specimen 3	Specimen 1	Specimen 2	Specimen 3
Qualitative Ratings (individual results):	2	2	2	2	2	2

### Qualitative Grade:

- 1 = No change Little to no noticeable change in edge swell or panel surface lift
- 2 = Slight swelling Slight swelling, small ridge along one or more joints, very little if any panel surface lift
- 3 = Moderate Noticeable edge swelling and some panel surface lift extending away from joint
- 4 = Objectional Severely raise edge and swelling extending noticeably under the panel surface
- 5 = Failed test Water leaked out of the ring, leaving no continuous film of water inside the ring (this grade is given even if there is no swell of the edge joint)

"THIS REPORT APPLIES ONLY TO THE SAMPLES TESTED"

Samples and their identifying descriptions have been provided by the client unless otherwise stated. NZWTA Ltd makes no warranty, implied or otherwise as to the source of the tested samples. The above results are designed to provide THE CLIENT WITH GUIDANCE INFORMATION ONLY. This document shall not be reproduced except in full.

C Judan Kev Technical Person







All tests reported herein have been performed in accordance with the laboratory's scope of accreditation

# No. 1535252.9

Date Received: 27.9.24

(Please quote this number in all correspondence)

CLIENT: SAMPLE RECEIVED FROM: **Belgotex** 

Belgotex

25 Leslie Hills Drive

Attn.: Geri Hansen

Riccarton, Christchurch

SAMPLE DESCRIPTION:

Finfloor Purefloor laminate flooring planks assembly. with PVA cross linking glue applied in the joints.

Client Reference: Client Order No.: 2 of 4

Observations:	Specimen 1	Specimen 2	Specimen 3
Migration of water along the upper surface:	Yes	No	Yes
Migration of water to the underside:	Yes	Yes	No

Disassembly Observations:	Specimen 1	Specimen 2	Specimen 3
Migration of water along the upper surface:	Yes	Yes	Yes
Migration of water to the underside:	Yes	Yes	No

Note: The Acceptable Solutions and verification methods, New Zealand Building Code E3 Internal Moisture defines on page 9 definitions - "Impervious" - that which does not allow the passage of moisture. While E3.3.3 and E3.3.6 require impervious surfaces about sanitary appliances/fixtures, the impervious performance criteria compliance covered in Page 11 mentions "No specific methods have been adopted for verifying compliance with the performance of NZBC E3." In summary, the Objective (3.1) and Functional requirement (3.2) of E3 is to prevent illness/injury or damage through accumulation of moisture, or damage caused by free water penetration.

"THIS REPORT APPLIES ONLY TO THE SAMPLES TESTED"

Samples and their identifying descriptions have been provided by the client unless otherwise stated. NZWTA Ltd makes no warranty, implied or otherwise as to the source of the tested samples. The above results are designed to provide THE CLIENT WITH GUIDANCE INFORMATION ONLY. This document shall not be reproduced except in full.

Key Technical Person







All tests reported herein have been performed in accordance with the laboratory's scope of accreditation

# No. 1535252.9

Date Received: 27.9.24

3 of 4

(Please quote this number in all correspondence)

CLIENT: **Belgotex** 25 Leslie Hills Drive

Riccarton, Christchurch

Attn.: Geri Hansen


SAMPLE RECEIVED FROM:


Belgotex

SAMPLE DESCRIPTION:

Finfloor Purefloor laminate flooring planks assembly. with PVA cross linking glue applied in the joints.


Client Order No.: Client Reference:






After 24 hrs With Water

Wet Swell



**Recovered Swell** 



**Recovered Swell (Disassembled)** 

### "THIS REPORT APPLIES ONLY TO THE SAMPLES TESTED"

Samples and their identifying descriptions have been provided by the client unless otherwise stated. NZWTA Ltd makes no warranty, implied or otherwise as to the source of the tested samples. The above results are designed to provide THE CLIENT WITH GUIDANCE INFORMATION ONLY. This document shall not be reproduced except in full.

Key Technical Person







All tests reported herein have been performed in accordance with the laboratory's scope of accreditation

# No. 1535252.9

Date Received: 27.9.24

(Please quote this number in all correspondence)

CLIENT: SAMPLE RECEIVED FROM:

Belgotex

Belgotex Belg 25 Leslie Hills Drive

Riccarton, Christchurch SAMPLE DESCRIPTION:

Finfloor Purefloor laminate flooring planks assembly.

Attn.: Geri Hansen with PVA cross linking glue applied in the joints.

Client Order No.: 4 of 4



### "THIS REPORT APPLIES ONLY TO THE SAMPLES TESTED"

Samples and their identifying descriptions have been provided by the client unless otherwise stated. NZWTA Ltd makes no warranty, implied or otherwise as to the source of the tested samples. The above results are designed to provide THE CLIENT WITH GUIDANCE INFORMATION ONLY. This document shall not be reproduced except in full.

Judan

Key Technical Person



This document was created with the Win2PDF "Print to PDF" printer available at

https://www.win2pdf.com

This version of Win2PDF 10 is for evaluation and non-commercial use only. Visit <a href="https://www.win2pdf.com/trial/">https://www.win2pdf.com/trial/</a> for a 30 day trial license.

This page will not be added after purchasing Win2PDF.

https://www.win2pdf.com/purchase/